



SITUATION: LASSA FEVER OUTBREAK	LOCATION: LIBERIA
DATE OF REPORT: JAN 20, 2024	OUTBREAK START DATE: JANUARY 6, 2022
REPORTING PERIOD: JAN 13 - 20, 2024	SITREP NO: 86

HIGHLIGHTS

- One (1) new confirmed case reported from Tappita District, Nimba County
- A total of 24 contacts including 13 healthcare workers under follow up
- Cumulative Case Fatality Rate (CFR): 29% (32/110)
- Two counties currently in outbreak

SITUATIONAL CONTEXT

Lassa fever is a major public health concern in Liberia and West Africa at large. To date, eight (8) out of the fifteen (15) counties (Bong, Grand Bassa, Nimba, Margibi, Lofa, Montserrado, Grand Kru, and River Gee) have reported confirmed cases. Bong, Grand Bassa, and Nimba counties are endemic, while Margibi, Lofa, Montserrado, Grand Kru, and River Gee have reported sporadic cases.

In 2021, the country experienced 12 outbreaks including 25 laboratory-confirmed cases with 15 deaths accounting for a 60% case fatality rate (CFR). These outbreaks generated 325 contacts of which 196 were healthcare workers (HCWs).

From January 6, 2022 to present, we recorded 15 outbreaks. The ongoing outbreak, which started January 6, 2022, in Bong County, has recorded 110 laboratory-confirmed cases including 32 deaths (CRF 29%). A total of 1108 contacts were recorded including 487 healthcare workers.

Table 1: Summary of Current Lassa fever Outbreak, Liberia, January 6, 2022 – January 20, 2024

County	Outbreak Districts	Outbreak Start Date	Total suspected cases	Total confirmed cases	Deaths in HCWs	Total Deaths	CFR %	Total Contacts	# HCW contacts	Contacts_ became cases	HCW became confirmed case	Contacts under follow up	Contacts completed	Days in countdown	Outbreak Status
Montserra do	Bushrod	13-Feb-23	15	2	0	1	50%	29	21	0	0	0	29	Completed	Over
	Central Monrovia	3-Mar-23	29	1	0	1	100%	28	27	0	0	0	28	Completed	Over
	Suakoko	21-Apr-23	156	47	2	10	21%	480	194	6	18	7	410	Active	Ongoing
Bong	Sanoyea	19-Sep-23	2	2	0	1	50%	36	18	0	0	0	37	Completed	Over
Dong	Kokoya	3-Oct-23	1	1	0	0	0%	5	0	0	0	0	5	Completed	Over
	Jorquelleh	15-Oct-23	12	13	1	3	23%	121	86	3	3	0	169	Completed	Over
Grand	District 3A&B	21-Aug-23	86	32	0	9	28%	177	40	40	0	0	159	Completed	Over
Bassa	Buchanan	11-Aug-23	2	1	0	1	100%	4	2	0	0	0	0	Completed	Over
	Sanniquell ie-Mah	6-Feb-23	42	2	0	0	0%	43	35	8	0	0	43	Completed	Over
Nimba	Tappita	20-Nov-23	15	4	0	3	75%	75	39	4	0	17	50	Active	Ongoing
	Bain-Garr	1-Jun-23	10	3	0	3	100%	61	25	0	0	0	31	Completed	Over
Montserra do		27-Nov-23	1	1	0	0	0%	49	0	0	0	0	49	Completed	Over
Total			371	110	3	32	29%	1108	487	61	21	24	1010		

Bong County: Suakoko, Jorquelleh Sanoyea, Kokoya Districts

- No new confirmed case reported
- © Cumulative confirmed cases: 23
 - o Suakoko District: 18
 - o Jorquelleh District: 3
 - o Sanoyea District: 1
 - o Kokoya District: 1
- © CFR (5/23) 22%
- Cumulatively, 542 contacts including 53 healthcare workers were generated
 - o 535 contacts completed 21 days follow up
 - o 7 contacts currently under follow-up

Nimba: Bain Garr, Tappita, and Yarwin Mehnsonnoh Districts

- One new confirmed case reported from Tappita District
- Cumulative confirmed cases: 7
 - o Bain Garr District: 2
 - o Tappita District: 4
 - O Yarwin Mehnsonnoh: 1
 - o CFR (4/6) 67%
- Cumulatively, 107 contacts including 38 HCWs were generated
 - o 93 contacts including 46 HCWs completed 21 days follow up
 - o 17 contacts including 10 HCWs currently under follow up

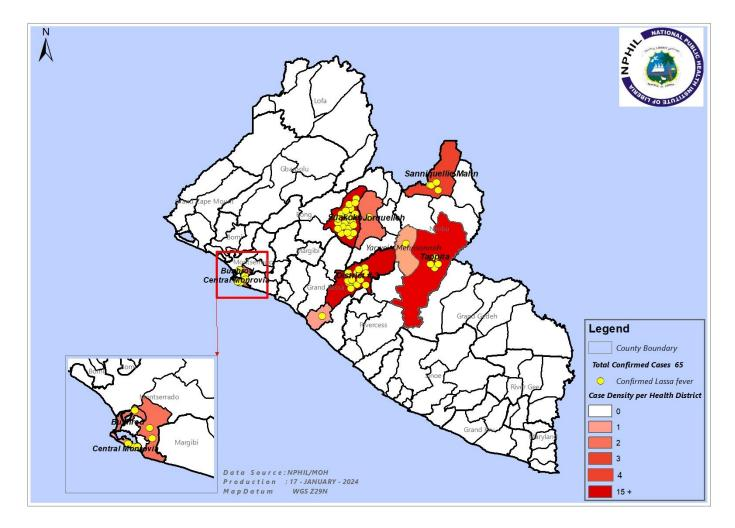


Figure 1: Geographical Distribution of Confirmed Lassa fever cases by Health District, Jan 1, 2022-Jan 20, 2024

Table 2: Summary of Lassa fever samples & cases, Liberia, Jan 6, 2022 – January 20, 2024

	2022&2023	2024	
Variables	Epi wk 1-52	Epi wk 1-2	Total
Total suspected cases reported to the national level	430	10	440
Total samples collected	411	10	421
Total samples collected and tested	402	10	413
Total samples not collected OR samples collected but not sent to NRL	14	0	14
Total samples pending testing	0	0	0
Total samples collected & rejected by the Laboratory	3	0	3
Total Laboratory confirmed	138	1	139
Total confirmed cases alive	88	1	89
Total deaths among confirmed cases	44	0	44
Overall case fatality rate (CFR)	32%	0	32%
Total confirmed cases currently in isolation	0	1	1
Total suspected cases in isolation	0	0	0

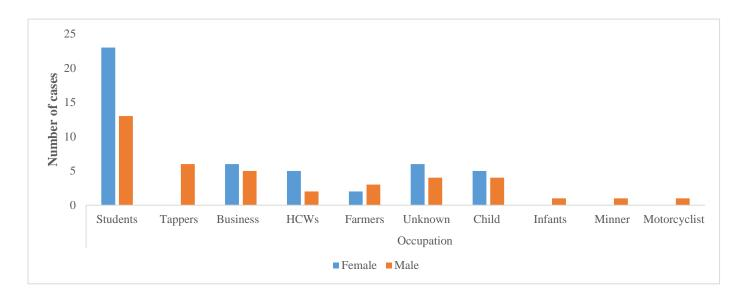


Figure 2: Distribution of confirmed Lassa fever cases by occupation and gender, Liberia, Jan. 6, 2022 – January 20, 2024

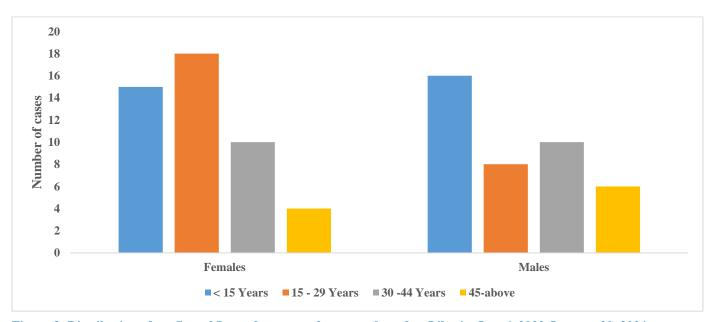


Figure 3: Distribution of confirmed Lassa fever cases by age and gender, Liberia, Jan. 6, 2022-January 20, 2024

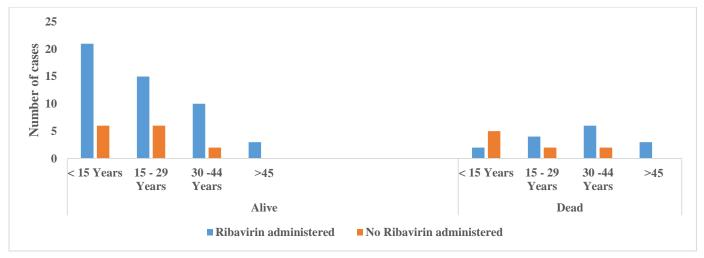


Figure 4: Confirmed Lassa fever cases by ribavirin administration and outcome, Liberia, Jan. 6, 2022 – January 20, 2024

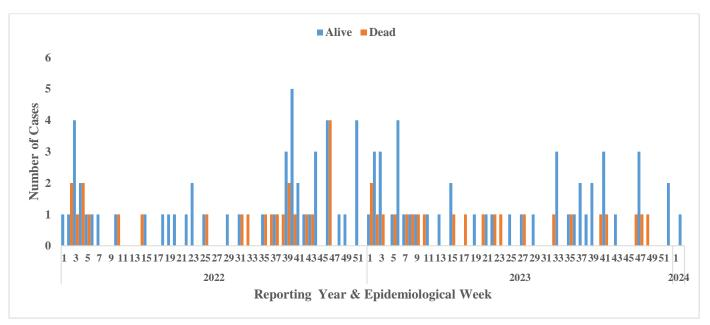


Figure 5: Epi-curve of confirmed Lassa fever cases and Deaths by Epi week, Liberia, January 6, 2022-January 20, 2024

Public Health Interventions

Since the inception of the 2022 outbreak, several measures including response initiatives have been instituted including surveillance and laboratory testing, vector surveillance and control, case management, etc. These interventions aim to protect at-risk populations; prevent international spread; containing outbreaks rapidly. Below are details of the measures taken in the ongoing outbreak:

I. Coordination

• National Public Health Institute of Liberia (NPHIL) and the Ministry of Health (MOH) are providing technical and logistical support to County Health Teams with support from partners.

II. Epidemiological Surveillance

- Active case search and contact tracing ongoing in affected communities and districts
- Development and dissemination of weekly SitReps by affected counties



Figure 1: Shows an entry meeting with the JFD Hospital Administration in support to the ongoing Lassa fever & Monkeypox outbreaks, Tappita District, Nimba County, 18 January 2024

III. Laboratory

- The National Public Health Reference Laboratory continues testing of Lassa fever samples
- Total of 110 Lassa fever cases have been confirmed since this outbreak

IV. Case management and IPC

- Cases are being isolated and managed at designated facilities
- Ribavirin supply in country and being distributed for treatment of Lf cases to affected counties




Figure 2: Describes the CSO-2 of Nimba County Delivering ribavirin drugs to the Jackson F. Doe Hospital Surveillance focal person for use during the ongoing Lassa fever outbreak, Tappita District, Nimba County. 18 January 2024

V. Environmental and Vector Control

Ongoing clean-up campaigns and rodent control measures in affected communities

VI. Risk Communication and Community Engagement

 Risk communication and community engagement ongoing in affected and surrounding communities

Key Challenges

- Late arrival of cases at health facilities
- Limited number of trained clinical staff for case management (Bong and Nimba)
- Limited supply of IPC materials in affected counties
- Inadequate IEC materials for community sensitization
- Limited logistics (communication cards, fuel, etc) to support contact tracing in affected counties

For comments or questions, please contact:

Ralph W. Jetoh, MD, MPH Director

Division of Infectious Disease and Epidemiology, NPHIL Cell: (+231-777372655) Email. ralphica2000@gmail.com

Emmanuel Dwalu, MPH
Epidemiologist/Lassa fever Disease Lead
Division of Infectious Disease and Epidemiology, NPHIL
Cell: (+231-770883760)

Email: dwaluemmanuelf2@gmail.com

Issuing Authority:

Hon. Jane A. MaCauley, MPH
Director General
National Public Health Institute of Liberia
Cell: +231 (0555)-152-926 Email: janemacauley2@gmail.com